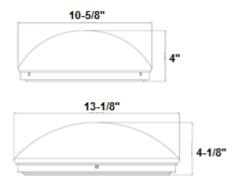


Туре	
Project	
Catalog No.	



DIMENSIONS: 10-5/8"Ø x 4"H / 13-1/8"Ø x 4-1/8"H



SPECIFICATIONS

Model	RE-GEO-FM-940	XX		
Description	LED Round Mushroom			
Input Voltage	120 VAC			
sIZE	11" 14"			
Wattage	15W 25W			
Lumens	1050lm 1800lm			
Efficacy	73 lm/W 72 lm/W			
	2700K@90CRI			
CCT/CRI	3000K@80CRI			
	3500K@80CRI			
Power Factor	>0.9			
Operating Temperature	-20 to +40°C			
Dimming	10 to 100%, Triac and CFL/LED			
Dimensions	See Diagram			
Environment	Indoor - Dry / Damp			
Certifications	CUL US LISTED EMERGY STAR			
Warranty	5 Years – see published warranty terms for detailed information.			

▼Exceeding the operating temperature values may damage the LEDs by reducing the lifespan, lumen output, and/or adversely impact color consistency. Improper thermal management may lead to premature product failure and void the warranty.

DESCRIPTION

JESCO's RELYENCE Series presents a round domed ceiling fixture offering a cost effective solution for general lighting in both residential and light commercial applications. Available in 11" and 14" sizes. The white acrylic diffuser is easily removed for installation in any room. Applications include bedrooms, foyers, hall ways and offices. Both sizes incorporate a highly efficient LED design providing up to 73 lumens per watt which is dimmable down to 10% with most Triac or CFL/LED dimmers. Can be used in dry or damp locations.

FEATURES

- Up to 1800 lm from 25W with integral LED design
- Highly efficient 73 lm/W
- CCT 2700K, 3000K or 3500K◆
- CRI >80 & 90◆
- Dimmable down to 10% with most Triac or CFL/LED dimmers
- ◆Refer to ordering info

- LED Life 50,000 hours
- Ceiling or wall mounting
- ADA compliant
- Dry or damp location
- Eco-Friendly No mercury or hazardous materials



www.jescolighting.com support@jescolighting.com Tech Support: 855.592.0029

15 Harbor Park Drive Port Washington, NY 11050 Main Line: 800.527.7796 Fax Line: 855.265.5768

219 South 6th Ave City of Industry, CA 91746 Main Line: 855.654.0110 Fax Line: 626.333.2955

RELYENCEPSTRIBUTOR



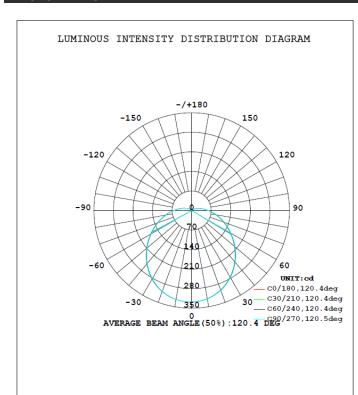
Туре	
Project	
Catalog No.	

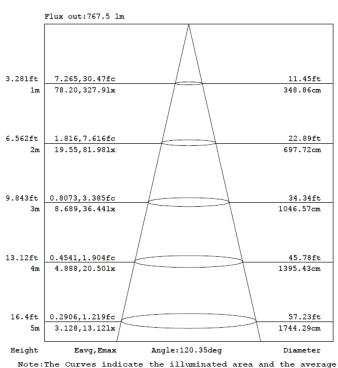
ORDERING INFORMATION

MODEL	STYLE		CCT/CRI		FINISH
RE-GEO-FM-940		-		-	
	11 – 10-5/8" Round	-	2790-2700CCT/90CRI		WH-White
	14 – 13-1/8" Round		3080-3000CCT/80CRI		
			3580-3500CCT/80CRI		

Example: RE-GEO-FM-94011-2790-WH

PHOTOMETRIC DATA





For 11"



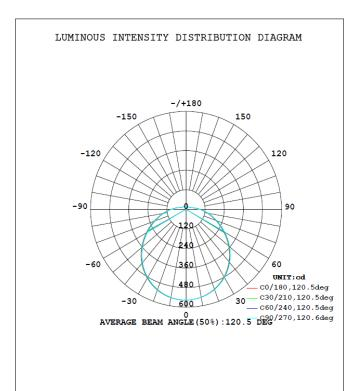
www.jescolighting.com support@jescolighting.com **Tech Support:** 855.592.0029 15 Harbor Park Drive Port Washington, NY 11050 **Main Line:** 800.527.7796 **Fax Line:** 855.265.5768 219 South 6th Ave City of Industry, CA 91746 **Main Line:** 855.654.0110 **Fax Line:** 626.333.2955

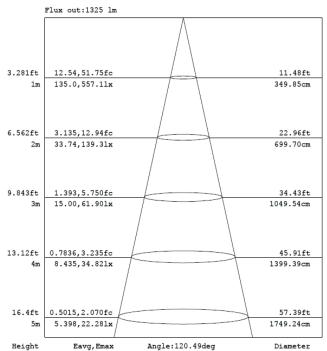
illumination when the luminaire is at different distance.

RELYENCEPROGRAM



Туре	
Project	
Catalog No.	





Note: The Curves indicate the illuminated area and the average illumination when the luminaire is at different distance.

For 14"



www.jescolighting.com support@jescolighting.com **Tech Support:** 855.592.0029 15 Harbor Park Drive Port Washington, NY 11050 **Main Line:** 800.527.7796 **Fax Line:** 855.265.5768 219 South 6th Ave City of Industry, CA 91746 **Main Line:** 855.654.0110 **Fax Line:** 626.333.2955

1/12/2017